PH1214-20EL

Technology Solutions

M/A-COM Products

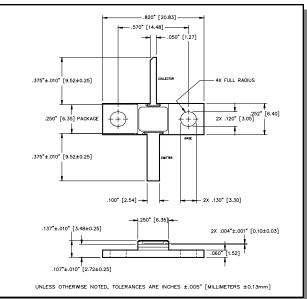
Released, 30 May 07

Radar Pulsed Power Transistor 20W, 1.2-1.4 GHz, 2ms Pulse, 10% Duty

Features

- NPN silicon microwave power transistors
- Common base configuration
- Broadband Class C operation
- High efficiency inter-digitized geometry
- Diffused emitter ballasting resistors
- Gold metallization system
- · Internal input and output impedance matching
- Hermetic metal/ceramic package
- RoHS compliant

Outline Drawing



Absolute Maximum Ratings at 25°C

Parameter	Symbol	Rating	Units
Collector-Emitter Voltage	V _{CES}	70	V
Emitter-Base Voltage	V _{EBO}	3.0	V
Collector Current (Peak)	Ι _C	1.5	А
Power Dissipation @ +25°C	P _{TOT}	30	W
Storage Temperature	T _{STG}	-65 to +200	°C
Junction Temperature	TJ	200	°C

Electrical Specifications: T_c = 25 ± 5°C (Room Ambient)

Parameter	Test Conditions	Frequency	Symbol	Min	Мах	Units
Collector-Emitter Breakdown Voltage	I _C = 12.5mA		BV _{CES}	60	-	V
Collector-Emitter Leakage Current	$V_{CE} = 40V$		I _{CES}	-	2.5	mA
Thermal Resistance	Vcc = 28V, Pout = 20W	F = 1.2, 1.3, 1.4 GHz	R _{TH(JC)}	-	5.8	°C/W
Output Power	Vcc = 28V, Pout = 20W	F = 1.2, 1.3, 1.4 GHz	P _{IN}	-	2.3	W
Power Gain	Vcc = 28V, Pout = 20W	F = 1.2, 1.3, 1.4 GHz	G _P	9.5	-	dB
Collector Efficiency	Vcc = 28V, Pout = 20W	F = 1.2, 1.3, 1.4 GHz	η _c	50	-	%
Input Return Loss	Vcc = 28V, Pout = 20W	F = 1.2, 1.3, 1.4 GHz	RL	-	-6	dB
Load Mismatch Tolerance	Vcc = 28V, Pout = 20W	F = 1.2, 1.3, 1.4 GHz	VSWR-T	-	3:1	-
Load Mismatch Stability	Vcc = 28V, Pout = 20W	F = 1.2, 1.3, 1.4 GHz	VSWR-S	-	1.5:1	-

ADVANCED: Data Sheets contain information regarding a product M/A-COM Technology Solutions is considering for development. Performance is based on target specifications, simulated results, and/or prototype measurements. Commitment to develop is not guaranteed. **PRELIMINARY:** Data Sheets contain information regarding a product M/A-COM Technology Solutions has under development. Performance is based on engineering tests. Specifications are

- North America Tel: 800.366.2266 / Fax: 978.366.2266
- Europe Tel: 44.1908.574.200 / Fax: 44.1908.574.300
- Asia/Pacific Tel: 81.44.844.8296 / Fax: 81.44.844.8298
 Visit www.macomtech.com for additional data sheets and product information.

PRELIMINARY: Jata Sheets contain information regarding a product M/A-CUM rechnology Solutions has under development. Performance is based on engineering tests. Specifications are typical. Mechanical outline has been fixed. Engineering samples and/or test data may be available. Commitment to produce in volume is not guaranteed.

M/A-COM Technology Solutions Inc. and its affiliates reserve the right to make changes to the product(s) or information contained herein without notice.



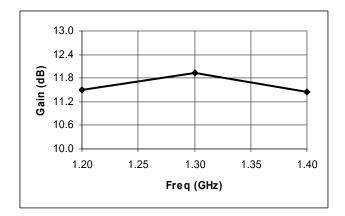
Radar Pulsed Power Transistor
20W, 1.2-1.4 GHz, 2ms Pulse, 10% Duty

M/A-COM Products Released, 30 May 07

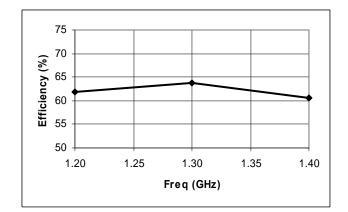
Typical RF Performance

Freq. (GHz)	Pin (W)	Pout (W)	Gain (dB)	lc (A)	Eff (%)	RL (dB)	VSWR-S (1.5:1)	VSWR-T (3:1)
1.2	1.42	20	11.49	1.15	61.9	-20.4	S	Р
1.3	1.29	20	11.92	1.12	63.7	-12.9	S	Р
1.4	1.44	20	11.44	1.18	60.7	-8.0	S	Р

Gain vs. Frequency



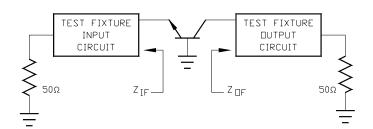
Collector Efficiency vs. Frequency



RF Test Fixture Impedance

2

F (GHz)	Z _{IF} (Ω)	Z _{OF} (Ω)		
1.2	2.1 - j4.5	3.7 + j0.9		
1.3	2.1 - j3.9	3.6 + j0.4		
1.4	2.2 - j3.4	3.0 + j0.2		



ADVANCED: Data Sheets contain information regarding a product M/A-COM Technology Solutions is considering for development. Performance is based on target specifications, simulated results, and/or prototype measurements. Commitment to develop is not guaranteed. PRELIMINARY: Data Sheets contain information regarding a product W/A-COM Technology

- North America Tel: 800.366.2266 / Fax: 978.366.2266
- Europe Tel: 44.1908.574.200 / Fax: 44.1908.574.300
- Asia/Pacific Tel: 81.44.844.8296 / Fax: 81.44.844.8298
 Visit www.macomtech.com for additional data sheets and product information.

PRELIMINARY: Data Sheets contain information regarding a product M/A-COM Technology Solutions has under development. Performance is based on engineering tests. Specifications are typical. Mechanical outline has been fixed. Engineering samples and/or test data may be available. Commitment to produce in volume is not guaranteed.

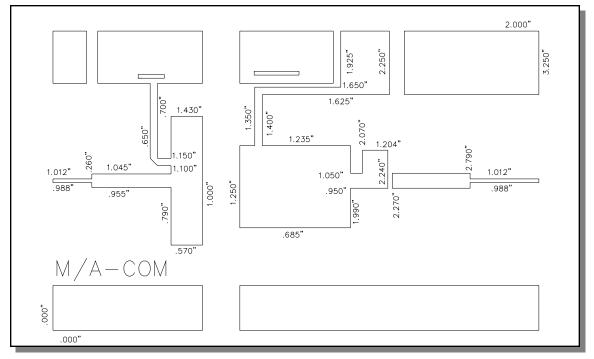
M/A-COM Technology Solutions Inc. and its affiliates reserve the right to make changes to the product(s) or information contained herein without notice.



Radar Pulsed Power Transistor 20W, 1.2-1.4 GHz, 2ms Pulse, 10% Duty

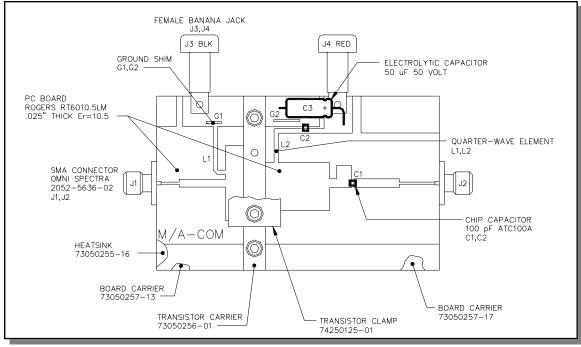
M/A-COM Products Released, 30 May 07

Test Fixture Circuit Dimensions



Test Fixture Assembly

3



ADVANCED: Data Sheets contain information regarding a product M/A-COM Technology Solutions is considering for development. Performance is based on target specifications, simulated results, and/or prototype measurements. Commitment to develop is not guaranteed. PRELIMINARY: Data Sheets contain information regarding a product M/A-COM Technology

- North America Tel: 800.366.2266 / Fax: 978.366.2266
 - Europe Tel: 44.1908.574.200 / Fax: 44.1908.574.300
- Asia/Pacific Tel: 81.44.844.8296 / Fax: 81.44.844.8298
 Visit www.macomtech.com for additional data sheets and product information.

PRELIMINARY: Data Sheets contain information regarding a product M/A-COM Technology Solutions has under development. Performance is based on engineering tests. Specifications are typical. Mechanical outline has been fixed. Engineering samples and/or test data may be available. Commitment to produce in volume is not guaranteed.